

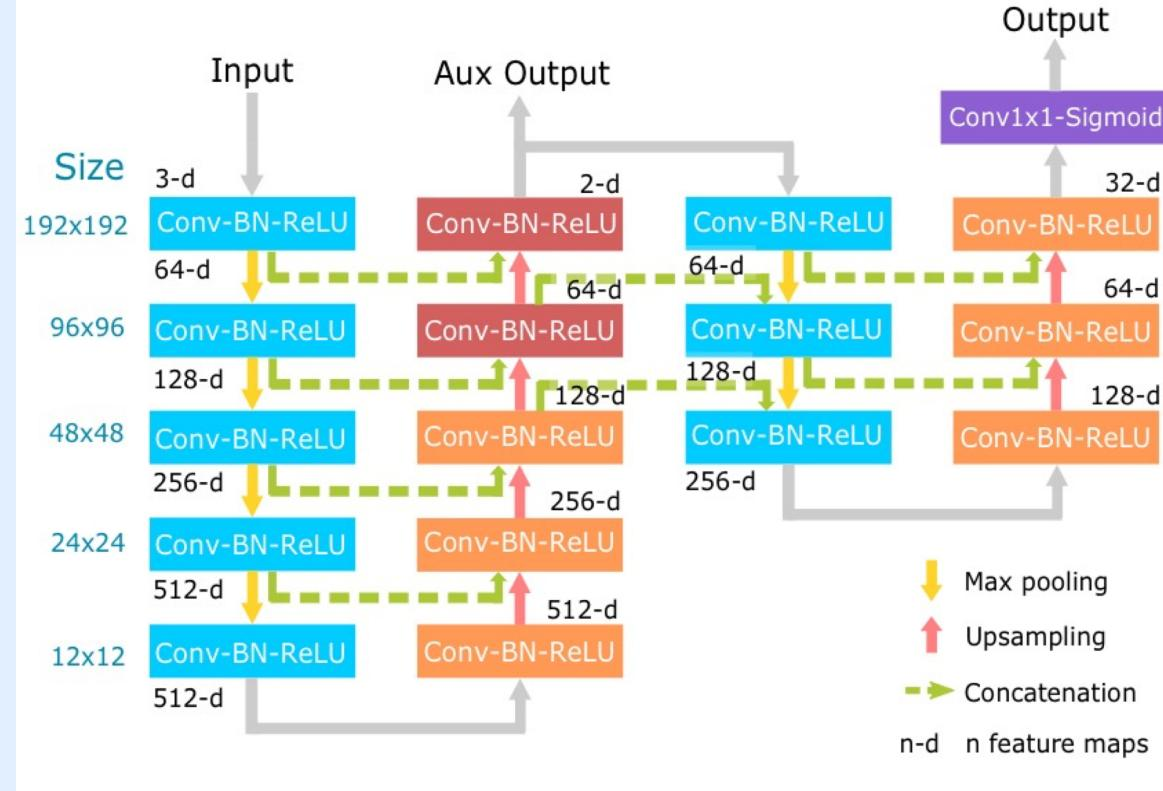


Abstract

We propose a new method for road extraction using stacked U-Nets with multiple outputs. A hybrid loss function handles unbalanced training data. Postprocessing methods including road vectorization and connection improve recall. The overall improvement of mean IoU compared to the vanilla VGG network is more than 20%.

Our Network

- We concatenate two U-Nets to allow multiple outputs. The first U-Net outputs auxiliary information such as road topology and pixel distance to roads. The second U-Net generates road masks by classifying each pixel as road or not.
- We also extend the depth of the first U-Net from three to five to improve model accuracy.



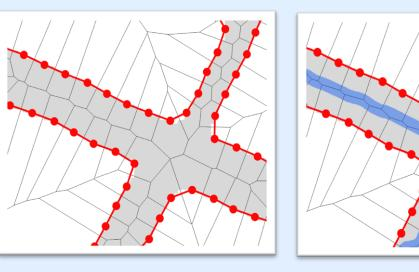
Stacked U-Nets with Multi-Output for Road Extraction

Tao Sun, Zehui Chen, Wenxiang Yang, Yin Wang

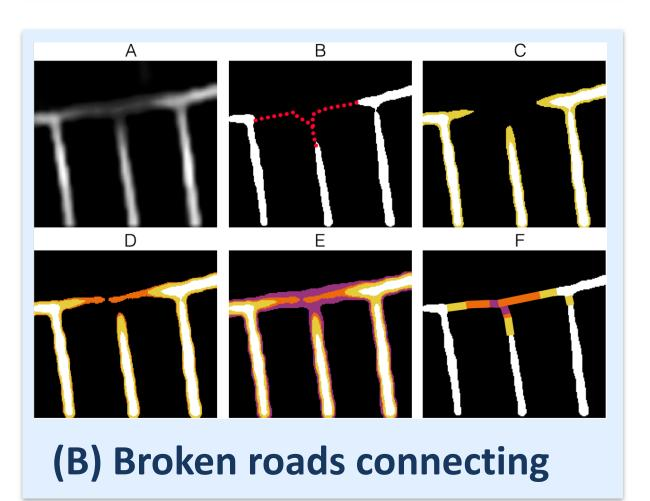
Implementation

- > Multiple Outputs force the network to learn structural features, in addition to road classification, we add the following outputs for each pixel:
 - Outgoing degrees
 - Distance to the nearest road

Ground truth

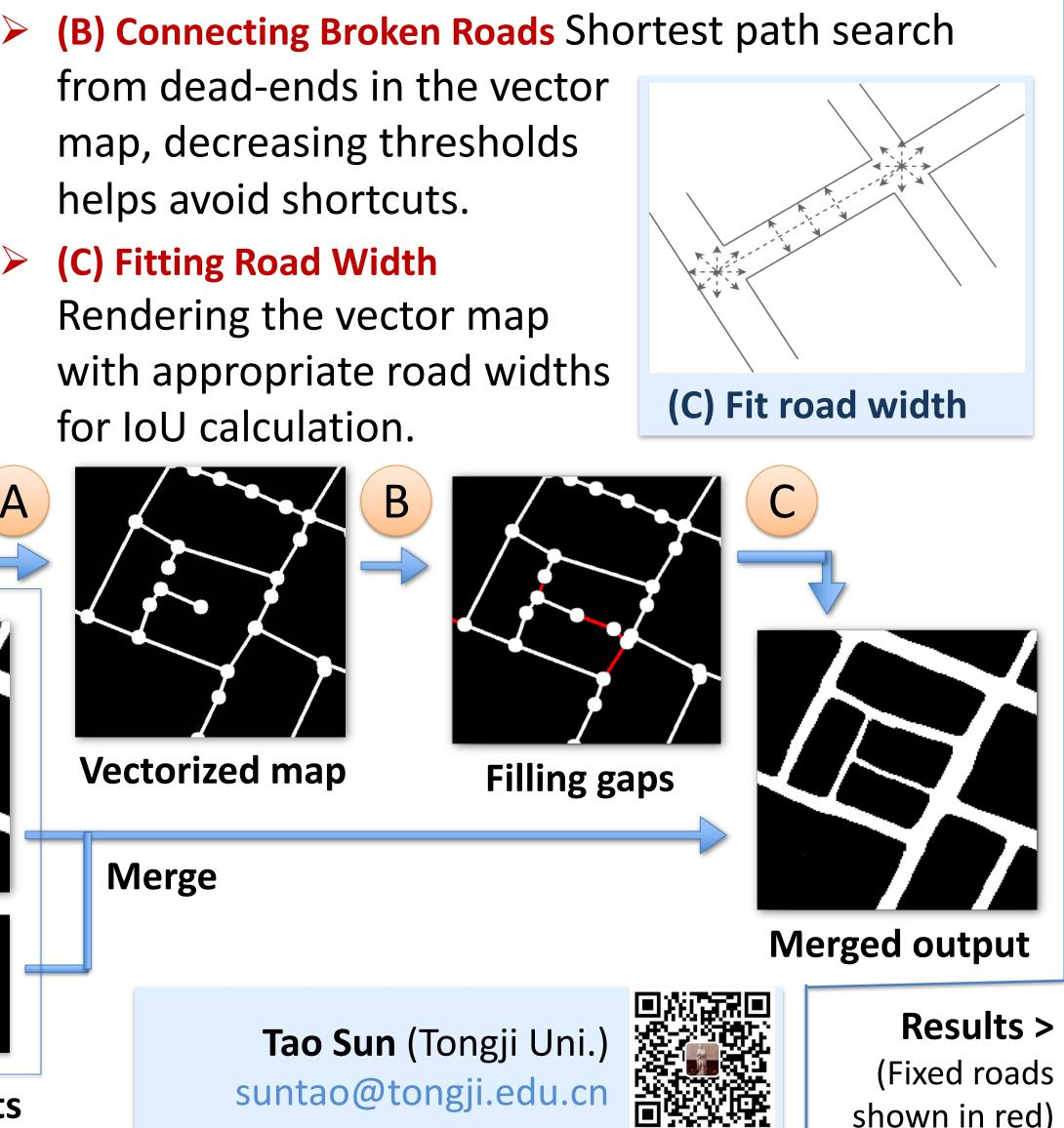


(A) Vectoring road bitmap




Post Processing

- points on contours.
- for IoU calculation.

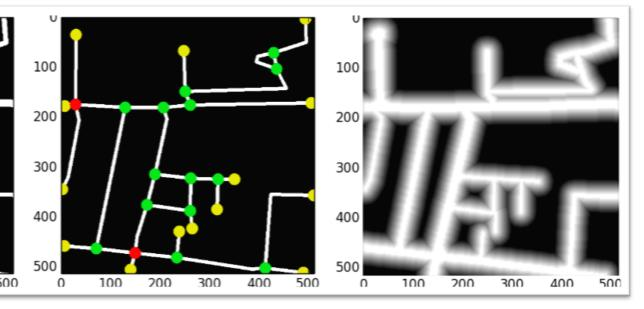




Satellite image



Network outputs

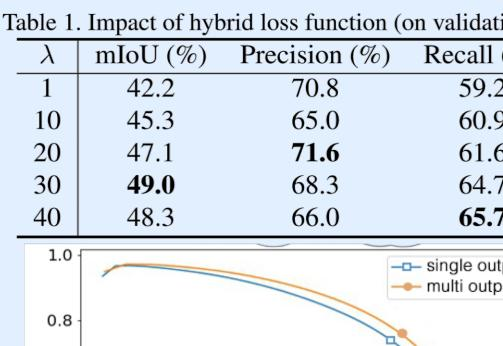


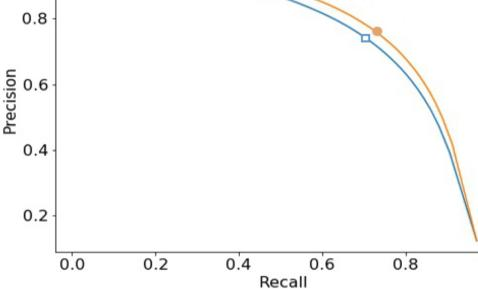
Outgoing degree Distance to roads

> (A) Extracting Road Centerlines Find the contours of the roads. Then the centerlines are extracted from the facets generated by Voronoi transform of the

Training & Experiments

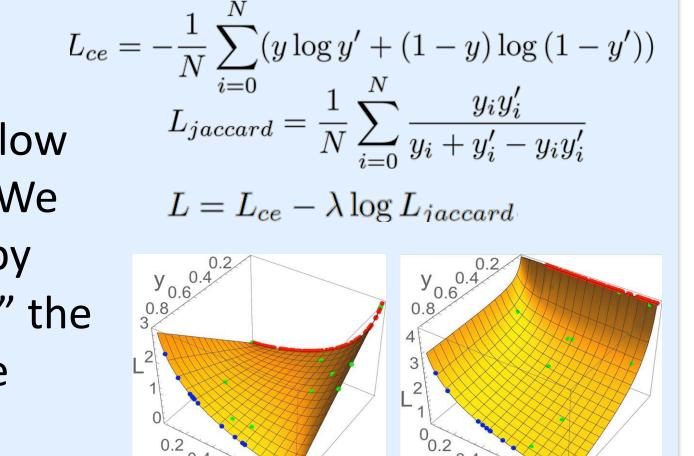
- > Hybrid Loss. Cross-entropy loss with unbalanced data leads to slow convergence and low accuracy. We use a hybrid loss of cross-entropy and Jaccard loss, which "lifts up" the back corner, and helps avoid the local optimum.
- Multi-output improves our U-Net











about 2% in mIoU. Different λ values in loss function have significant impact. (Tab.1) Averaging overlapped prediction is necessary. Tab.2 shows the overall scores of different settings.

$\frac{(0)}{(0)}$ (0) (0) (0) (0) (0) (0) (0) (0) (0) (0)		
	Table 2. Performance of different networks	
_	Networks	mIoU (%)
-	VGG-19 (w/o multi output)	38.4
	VGG-19 (with multi output)	39.3
	U-Net (w/o multi output)	42.9
	U-Net (with multi output)	44.3
	Our U-Net (w/o multi output)	45.6
	Our U-Net (with multi output)	47.1
_	Our U-Net (multi + overlap 8x)	53.6
	Our U-Net (multi + overlap 16x)	56.8
	Our U-Net (multi + overlap 16x + post)	60.0